HW 7 ECE 308

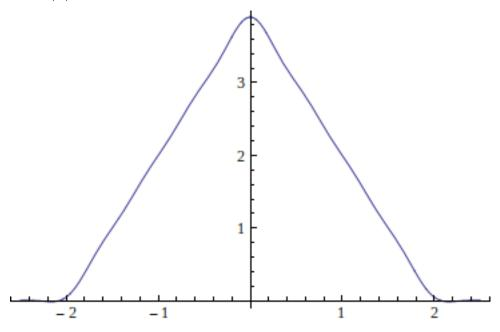
Peter Chinetti

October 30, 2014

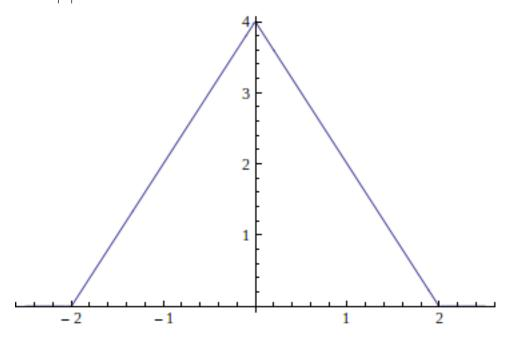
Note, these graphs were done in Mathematica rather than Matlab, as IIT has a site license for Mathematica, not Matlab.

1

1.1 |x| < 10

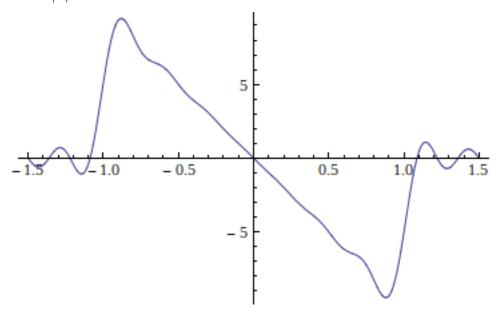


1.2 |x| < 100

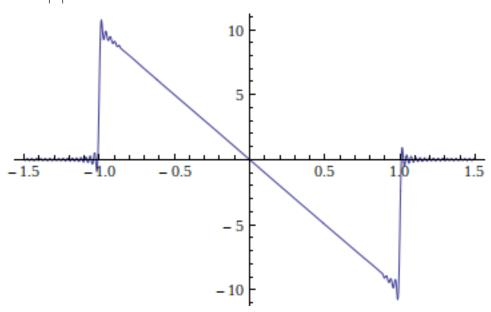


2

2.1 |x| < 10

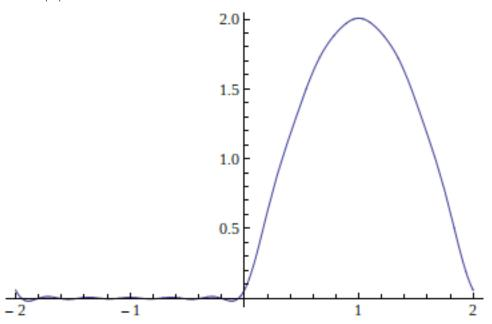


2.2 |x| < 100



3

3.1 |x| < 10



3.2 |x| < 100

